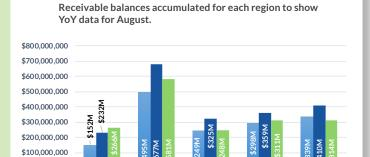
NCCA BY THE NUMBERS | SEPTEMBER '20-'22



Domestic Customers who each have a balance under \$1.5 million (20,270 Customers)

Total Due Domestic September 2022: \$1,720M

\$0



■ September 2020 ■ September 2021 ■ September 2022

Central &

Midwest

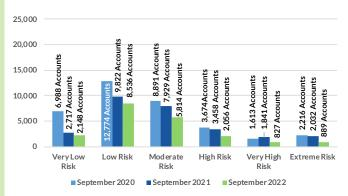
of Accts scored in each ABC-NET30SCORE (Speed Of Payment) Risk Category Comparing March 2019, 2020, 2021

Northeast

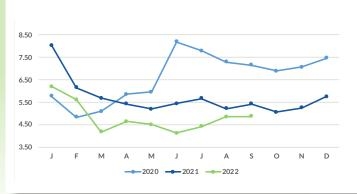
South

Southwest &

West

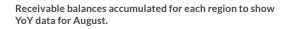


Receivable balances accumulated by each aging bucket, weighed by it's average age and divided by the total receivables.



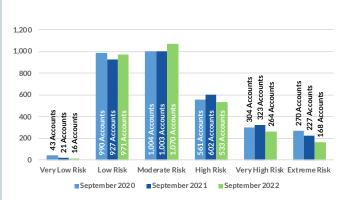
Domestic Customers who each have a balance over \$1.5 million (3,022 Customers)

Total Due Domestic September 2022: \$10,068M





of Accts scored in each ABC-NET30SCORE (Speed Of Payment) Risk Category Comparing March 2019, 2020, 2021



Receivable balances accumulated by each aging bucket, weighed by it's average age and divided by the total receivables.

